



Illuminance Meter T-10A series

10

Illuminance meters that conform to JIS AA Class and DIN Class B requirements.

Compatible with new, next-generation light sources including PWM-controlled sources



For simple but accurate illuminance measurements. Makes creating illuminance measurement systems such as multi-point measurement systems easy!

Reliable, worry-free illuminance meters that conform to JIS AA Class and DIN Class B

Illuminance Meters T-10A and T-10MA conform to Class AA of JIS C 1609-1: 2006 "Illuminance meters Part 1: General measuring instruments" and DIN 5032 Part 7 Class-B " Photometry; classification of illuminance meters and luminance meters" requirements to provide high-accuracy, high-reliability, worry-free measurements.

Illuminance meters conforming to these standards are required for measurements of general illumination light sources, white LED lamps for illumination, etc. in a variety of industrial fields.

Removable receptor

The receptor and main body can be detached from each other and then connected using a LAN cable, making it easy to install as part of an inspection system.

Compatible with PWM-controlled lighting. Enables measurements of next-generation light sources.

Conventional illuminance meters often cannot accurately measure PWM-controlled light sources, but the T-10A series of illuminance meters can be used to accurately measure even such light

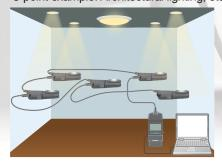
Easy, inexpensive multi-point measurement (2 to 30 points).

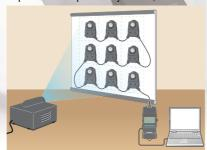
Illuminance distribution of a projector etc. can be easily measured with a single instrument and several receptors.



Multi-point illuminance measuring system

• 5-point example: Architectural lighting, etc. • 9-point example: Projectors, etc.






Illuminant Meter T-10A T-10A Receptor head Adapter units for Main Body T-A20

Adapter units for Receptor Head T-A21 9 units Data Management Software T-S10w

• 25-point example: Street lighting, etc.




Main applications



- Government testing organizations
- Research/inspection at illumination equipment makers
- Maintenance at factories, offices, hospitals, etc.



- Illuminance control of security lighting, street lighting, etc.
- As sensor for equipment measuring light-distribution characteristics, etc.



<Mini receptor > <Standard receptor > T-10A T-10MA/T-10WsA/T-10WLA Receptor

diffuser

window:

Ø **25** mm



Receptor diffuser window: Ø 14 mm

T-10A

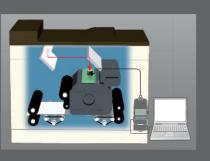
Conforms to JIS AA Class and DIN class B

Can be used for general measurements of illuminance. T-10MA (Cord length: 1 m)

Conforms to JIS AA Class and DIN class B

Enables illuminance measurements of small areas.

Can be used for illuminance measurements in narrow spaces where the standard receptor won't fit. It can also be easily installed on various kinds of equipment or jigs for measuring light levels such as



T-10WsA (Cord length: 5 m) T-10WLA (Cord length: 10 m)

Conforms to JIS requirements for special illuminance meters

Waterproof

Custom order

The mini receptor and cord are both waterproof, so they can be used for measurements in water.

They can be used for illuminance control for fishery-related applications (such as fish farming, etc.) or for measuring outdoor illuminance on rainy days.

multi-point measurement systems easy!

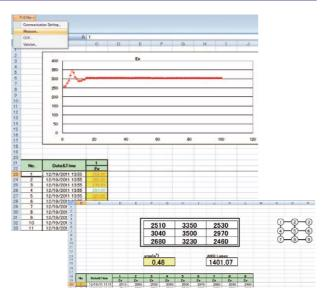
Data Management Software T-S10w (Optional accessory)

Convenient, easy-to-use Excel® add-in software

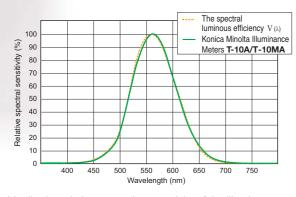
Reads measurement data from T-10A series Illuminance Meters directly into Excel®. Further processing of data can then be performed easily using the various functions of Excel®.

Main specifications of Data Management Software T-S10w

Туре	Add-in for Excel® (Excel® is required to use this add-in.)				
Operating environment	One of the following environments with Excel®: Windows® 7 Professional 32-bit + Excel® 2007 32-bit or Excel® 2010 32-bit Windows® 7 Professional 64-bit + Excel® 2007 32-bit or Excel® 2010 32-bit Windows® 8.1 Pro 32-bit + Excel® 2010 32-bit or Excel® 2013 32-bit Windows® 8.1 Pro 64-bit + Excel® 2010 32-bit or Excel® 2013 32-bit Windows® 10 Pro 32-bit + Excel® 2013 32-bit or Excel® 2016 32-bit Windows® 10 Pro 64-bit + Excel® 2013 32-bit or Excel® 2016 32-bit *OS languages: English, Japanese, Simplified Chinese, Traditional Chinese *For details on system requirements for above versions of Windows® and/or Excel®, refer to their respective specifications. *Not compatible with 64-bit versions of Excel®.				
Compatible instruments	T-10A, T-10MA, T-10WsA, T-10WLA, T-10, T-10M, T-10Ws, T-10WL				



Relative Spectral Responsivity

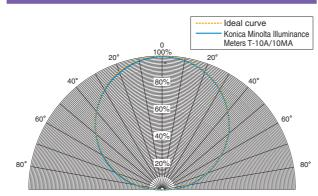


Ideally, the relative spectral responsivity of the illuminance meter should match V (λ) of the human eye for photopic vision. As shown in the graph above, the relative spectral responsivity of Konica Minolta Illuminance Meters T-10A/10MA is within 6% (f1') of the CIE spectral luminous efficiency V (λ).

CIE ; Commission Internationale de l'Eclairage

f1 (CIE symbol); The degree to which the relative spectral responsivity matches V (λ) is characterized by means of the error f1.

Cosine Correction Characteristics



Since the brightness at the measurement plane is proportional to the cosine of the angle at which the light is incident, the response of the receptor must also be proportional to the cosine of the incidence angle. For Konica Minolta Illuminance Meters T-10A/10MA, the cosine response f2 is within 3%.

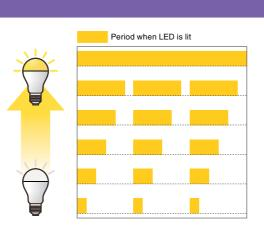
The graph above shows the cosine correction characteristics of Konica Minolta Illuminance Meters T-10A/10MA.

About PWM-controlled lighting

PWM is the abbreviation of Pulse Width Modulation, and refers to the method of controlling signal intensity by controlling the ratio between the ON period and OFF period of a pulse signal.

A pulse signal is a signal which repeatedly alternates between ON and OFF, and the percentage of ON period during a single cycle is referred to as the "duty cycle".

PWM-controlled lighting is a method for controlling the brightness of a lamp by controlling the duty cycle (lit time) of light from a pulse-emission source. As the lit time becomes longer, the light becomes brighter, and conversely, as the lit time becomes shorter the light becomes darker.



Konica Minolta's Illuminance Measurement Trio

Konica Minolta's line of instruments for measuring illuminance includes not only the Illuminance Meter T-10A which can measure PWM-controlled light sources, but also the Chroma Meter CL-200A which can measure color temperature and the Illuminance Spectrophotometer CL-500A which can measure color-rendering properties.

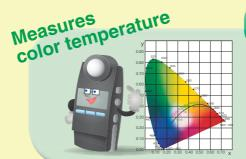


Illuminance Meter T-10A

Conforms to DIN Class B and JIS AA Class.

Capable of accurately measuring next-generation lamps including PWM-controlled lighting.

Multiple receptors can be used for easy, low-priced, multi-point measurement, and a miniature receptor model is also available for easily measuring illuminance in narrow spaces.



Chroma Meter CL-200A

A de facto industry standard for color-temperature measurement. Can also perform illuminance measurements (JIS AA Class). Compact and lightweight with removable receptor connectable with extension cables.

Includes simple, convenient PC software as standard accessory.



Illuminance Spectrophotometer CL-500A

The first illuminance spectrophotometer to conform to both JIS AA Class and DIN Class B requirements.

Compact, handheld type can easily be installed in inspection equipment and is ideal for evaluating color-rendering properties. Includes simple, convenient PC software as a standard accessory.

* Both CL-200A and CL-500A can measure PWM-controlled lighting.

Illuminance-modified Spectroradiometer CS-2000A

Measurements of spectral irradiance are made possible by using the illuminance adapter. This makes it ideal for illuminance evaluation of projectors and LED or EL lighting. This single instrument can be used for measuring both

spectral radiance and spectral irradiance.

Our top-of-the-line CS-2000 is used for measuring various types of high-definition displays, and received the 13th Advanced Display of the Year 2008 Grand Prize in the

Display Testing Equipment Category.

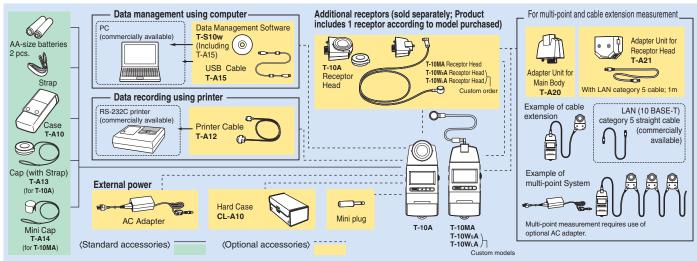
Spectral bandwidth: 5 nm or less (half bandwidth) Measurable illuminance range:

1° measuring angle: 0.01 to 75,000 lx 0.1° measuring angle: 1.00 to 7,500,000 lx





System Diagram



Main Specifications of T-10A

······································	Spoomo					
Model		Illuminance Meter T-10A (Standard receptor head)	Illuminance Meter T-10MA (Mini receptor head)	Illuminance Meter T-10WsA (Waterproof mini receptor head)	Illuminance Meter T-10W∟A (Waterproof mini receptor head)	
Туре		Multi-function digital illuminance meter with detachable receptor head (Multi-point measurements of 2 to 30 points is possible)				
Illuminance meter class		Conforms to requirements for Class AA of JIS C 1609-1: 2006 "Illuminance meters Part 1: General measuring instruments" Conforms to DIN 5032 Part 7 Class B		Conforms to requirements for special Illuminance meters of JIS C 1609-1: 2006 *1		
Receptor		Silicon photocell				
Relative spectral responsivity		Within 6% (f ₁ ') of the CIE spectral luminous efficiency V (λ)				
		Within 3%		Within 10%		
Measuring range		Auto range (5 manual ranges at the time of analog output)				
Measuring function		Illuminance (ix). illuminance difference (ix). illuminance ratio (%). integrated illuminance (lx·h). integration time (h). average illuminance (ix).				
Measuring	Illuminance	0.01 to 299,900 lx; 0.00	1 to 29,990 fcd	1.00 to 299,900 lx; 0.1 t	o 29.990 fcd *2	
range	Integrated illuminance	0.01 to 999,900 x 10 ³ lx	·h 0.001 to 99,990 x 10	³ fcd·h / 0.001 to 9999 h		
User calibration function		CCF (Color Correction Factor) setting function: Measurement value x 0.500 to 2.000				
Linearity		±2% ±1 digit of displayed value				
Temperature/ humidity drift		Within ±3%				
Measurement speed		2 times/sec. (continuous measurement with 1 receptor head)				
Computer interface		USB				
Printer output		RS-232C				
Analog output		1 mV/digit, 3 V at maximum reading; Output impedance: 10 KΩ; 90% response time: 28 ms				
Display		3 or 4 Significant-digit LCD with backlight illumination (Automatic illumination)				
Power		2 AA-size batteries / AC adapter AC-A308 (optional; for 1 to 10 receptors) or AC adapter AC-A311 (optional; for 1 to 30 receptors)				
Battery performance		72 hours or longer (when alkaline batteries are used) in continuous measurement				
Operation temperature /humidity range		-10 to 40°C, relative humidity 85% or less (at 35°C) with no condensation (at 35°C) with no condensation				
Storage temperature / humidity range		-20 to 55°C, relative humidity 85% or less (at 35°C) with no condensation		0 to 55°C, relative humidity of 85% or less (at 35°C) with no condensation		
Size (W x D x H)		69 x 174 x 35 mm	Main body: 69 x 161.5 x 30 mm Receptor: Ø16.5 x 13.8 mm			
Cord length		_	1 m	5 m	10 m	
Weight (without battery)		200 g (7.0 oz.)	205 g	260 g (Receptor head only: 120 g)	340 g (Receptor head only: 200 g)	

- *1 Conforms to requirements for Class AA of JIS C 1609-1: 2006 for all items except cosine response (f₂).
 *2 Although measurements below 1.00 lx are possible, they may not be stable due to the effects of electrical noise.
- <Notes regarding mini receptors and waterproof mini receptors>
- *Do not touch the cable during measurements. Doing so may result in unstable measurement values.
 *Secure the cable during measurements. Failure to do so may result in unstable measurement values.

SAFETY PRECAUTIONS



For correct use and for your safety, be sure to read the instruction manual before using the instrument. Always connect the instrument to the specified power supply

- Be sure to use the specified batteries. Using improper batteries
- voltage. Improper connection may cause a fire or electric shock. may cause a fire or electric shock
- KONICA MINOLTA, the Konica Minolta logo and symbol mark, and "Giving Shape to ideas" are registered trademarks or trademarks of KONICA MINOLTA, INC. Windows and Excel® are trademarks of Microsoft Corporation in the USA and other countries.
- Corporation in the USA and other countries. The specifications and appearance shown herein are subject to change without notice. Screens shown are for illustration purpose only. Some lamp control methods may make accurate measurements difficult.
- For details, please contact your neareset Konica Minolta sales office or dealer. Phone: 888-473-2656 (in USA), 201-236-4300 (outside USA)



Dimensions (Units: mm)

Ø25

NORM 4 Z

- 69 T-10A

NORM A E

T-10MA/T-10WsA/T-10WLA

Reference plane

> Center of socket

Center of receptor window Reference plane

13.6~13.9

(5 m) (10 m)

Ø14

Cord length:

T-10MA T-10WsA T-10WLA

Center of

16





KONICA MINOLTA, INC. Konica Minolta Sensing Americas, Inc. Konica Minolta Sensing Europe B.V.

Konica Minolta (CHINA) Investment Ltd.

Osaka, Japan New Jersey, U.S.A. European Headquarter /BENELUX German Office French Office UK Office Italian Office Swiss Office Nordic Office Polish Office Turkish Office SE Sales Division Beijing Office Guangzhou Office Chongqing Office Qingdao Office

Wroclaw, Poland Istanbul, Turkey Shanghai, China Beijing, China Singapore

Nieuwegein, Netherlands München, Germany Roissy CDG, France

Phone: +31(0)30 248-1193 Phone: +49(0)89 4357 156 0 Phone: +33(0)1 80 11 10 70 Phone: +44(0)1925 467300 Warrington, United Kingdom Cinisello Balsamo, Italy Dietikon, Switzerland Västra Frölunda, Sweden Phone: +39 02849488.00 Phone: +41 (0) 43 322-9800 Phone: +46(0)31 7099464 Phone: +48(0)71 73452-11 Phone: +48(0)7173432-11 Phone: +90(0) 216-528 56 56 Phone: +86-(0)21-5489 0202 Phone: +86-(0)10-8522 1551 Guangdong, China Chongqing, China Shandong, China Hubei, China Phone: +86-(0)20-3826 4220 Phone: +86-(0)23-6773 4988 Phone: +86-(0)532-8079 1871 Phone: +86-(0)27-8544 9942 Phone: +65 6563-5533 Phone: +82(0)2-523-9726 Goyang-si, Korea

Fax: +31(0)30 24 81 211 Fax: +49(0)89 4357 156 99 Fax: +33(0)1 80 11 10 82 Fax: +44(0)1925 711143 Fax: +39 02849488.30 Fax: +41(0)43 322-9809 Fax : +48 (0)71 734 52 10 Fax: +90 (0) 212-253 49 69 Fax: +86-(0)21-5489 0005

Fax: 201-785-2482

Fax: +86-(0)10-8522 1241 Fax: +86-(0)20-3826 4223 Fax: +86-(0)23-6773 4799 Fax: +86-(0)532-8079 1873 Fax: +86-(0)27-8544 9991 Fax: +65 6560-9721 Fax: +82(0)31-995-6511

Konica Minolta Sensing Singapore Pte Ltd. Konica Minolta Sensing Korea Co., Ltd.

Addresses and telephone/fax numbers are subject to change without notice. For the latest contact information, please refer to the KONICA MINOLTA Worldwide Offices web page :

Wuhan Office